

(+1) 609-917-3380

PIRT1280A1-12


InGaAs 1280x1024x12μm Focal Plane Array

Model # PIRT1280A1-InGaAs-1.7-01

The Princeton Infrared Technologies, Inc. PIRT1280A1 series is the highest frame rate megapixel SWIR imager available anywhere!

This lattice matched InGaAs 2D focal plane array (FPA) allows for high resolution SWIR imaging at high frame rates >90 frames per second (fps). This small pitch array, 12 µm,

www.princetonirtech.com sales@princetonirtech.com



combined with the high quantum efficiency of the lattice matched InGaAs detector arrays enables impressive imaging in the SWIR and visible bands. Princeton Infrared Technologies, Inc. offers this low power array by itself on a ceramic submount or with a hermetic package. It is also incorporated in a set of camera electronics for a complete solution in our 1280SciCam or 1280MVCam.

This advance digital array offers 14-bit digital output with read noise of <90e-. This combined with the low dark current InGaAs will enable high sensitivity imaging. The all-digital design enables simple integration to camera electronics. Lattice matched InGaAs provides high quantum efficiency response in the shortwave infrared as well as in the visible with response from 0.4 μ m to 1.7 μ m. Excellent in high speed machine vision applications as well as long range surveillance where the small pitch is advantageous.

Features

- 1280x1024 resolution
- Small 12 µm pitch
- Snapshot exposure
- No image lag
- Low power <150 mW
- High frame rate>90 fps at 1280x1024

- Response from 0.4-1.7 μm
- QE>75% from 1-1.6 μm
- 14 bit A/D on chip
- Low Read Noise <90e-
- Integration times from 50 μs to
 >3 minutes
- High Dynamic Range >1000:1

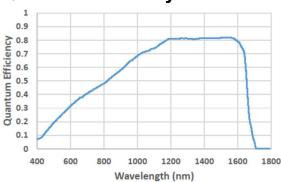


(+1) 609-917-3380

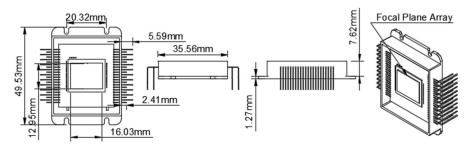
www.princetonirtech.com

sales@princetonirtech.com

Quantum Efficiency Curve at 25°C



Parameter	Unit	Min	Typical	Max	Comments
Resolution	Resolution		1280x1024		
Pixel Pitch	μm		12		
Full Well	ke-	35	50	65	
Frame Rate	Frames/second				
1280x1024			95		
512x512			387		
Data output	Bits	14			LVDS
Quantum efficiency	Electron/photon		0.75		Using 1.5 µm light
					See full QE chart below
Fill Factor	%	99	100		
Spectral response range	μm	0.4		1.68	At 25°C
Integration time	seconds				Max integration time for half the
At 25C		5e-6		0.080	full well at max dark signal at
At 0C		5e-6		1.010	the given temperature
At -50C		5e-6		143.0	
Dark Signal Rate	ke-/s		40	250	At 25°C
				0.160	At -50°C
Read Noise	e- (RMS)		75	90	At 25°C
D*	cm-√Hz/W		1.3×10^{13}		At 0°C, with 1.5um light at
					16ms integration time
Inoperable Pixels	%			0.5	At 25°C
Non-Linearity	%			+/-1	Across 98% of dynamic range
Power	mW			< 200	



These commodities, technology are subject to the Export Administration Act as declared by the Export Administration Regulations. Diversion contrary to U.S. law is prohibited. This is covered under 6A002.a.3.c (Department of Commerce License is needed

1280SC-12-A1-InGaAs-1.7

3110-0007 v8

12/6/2023